

How to Access and Transfer Tickets on FEVO

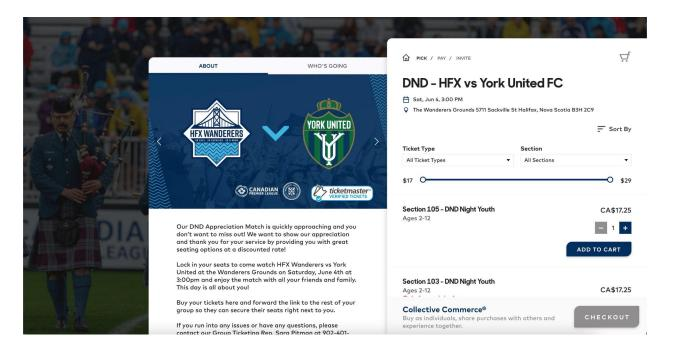
DND Appreciation Match

TOGETHER × FROM AWAYS




Buying Tickets on FEVO

Go to the FEVO link we will provide you with for the DND Match on June 4th

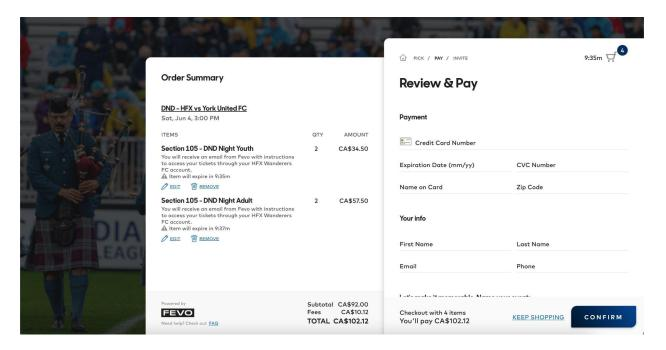


 Select the number and type of tickets you want to purchase (adult/youth) and add them to your cart





• Provide your payment information in the form and click 'Confirm' to finalize the payment



 Invite your friends and family by clicking 'Invite' above 'Review & Pay' so they can lock in their seats right next to you



Accessing Tickets Bought from FEVO

- Once you have paid for your ticket(s), FEVO will automatically create an Account for you to access your tickets with.
- Check your email and follow the prompts to sign into your Account Manager
- You can also do so from our website by going to the 'Tickets' tab in the top left corner, and clicking 'Account Manager' in the dropdown menu



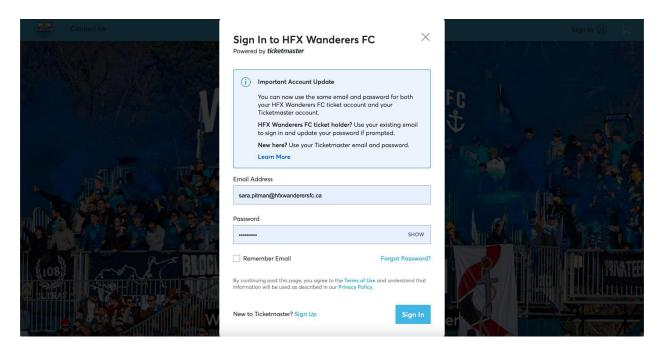




• Click 'Sign In' in the top right corner of the screen

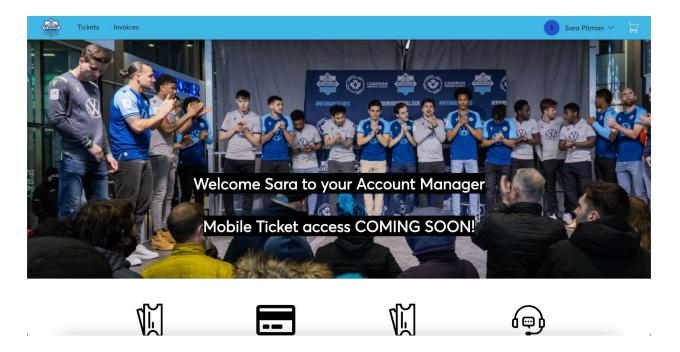


• Sign in with the same email address you used to buy your tickets on FEVO or click 'Sign Up' at the bottom of the page if you don't already have an account

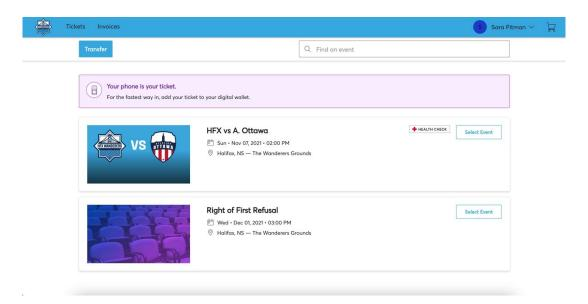




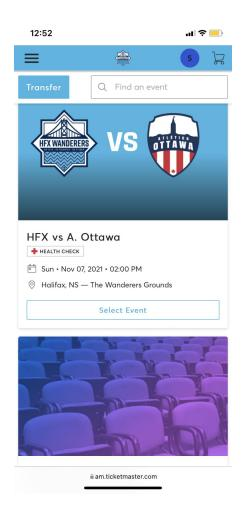
 Click 'Tickets' in the top left corner to view your tickets or click 'Invoices' to view your paid invoice



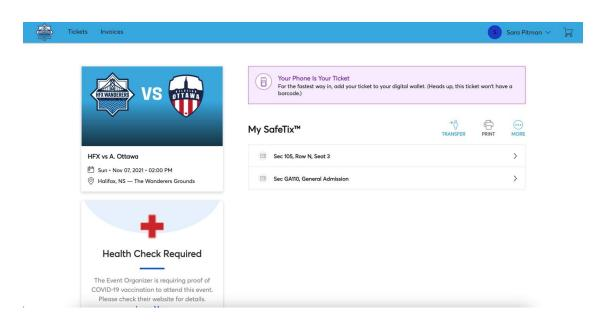
Select the event you are attending








Click the links under 'MySafeTix™' to view your ticket(s)









 Download your tickets to your Apple Wallet or Google Pay on your phone to be easily scanned when you arrive at the gates

